

# MultiGrid 3000 VA

# The flexible energy storage and self-consumption solution

www.victronenergy.com



## VDE-AR-N 4105 and AS/NZS 4777.2 approval

(other country specific approvals will follow soon)

## Combined with the flexibility of a MultiPlus bidirectional converter

The MultiPlus range of bidirectional converters is the worldwide product of choice on boats and vehicles to generate AC power, and to recharge batteries, either with shore power or an onboard AC generator.

The MultiPlus also is the industry standard in on-grid and off-grid energy storage systems and is approved for use in energy storage and self-consumption systems in the UK (G83/2 and G59-3-1 standards).

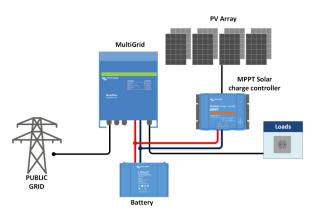
Several hardware and firmware modifications were needed to qualify for VDE-AR-N 4105 and several other country specific energy storage related standards.

The resulting product is the MultiGrid.

#### The MultiGrid fits seamlessly in all common energy storage topologies

There is no one-size-fits-all solution to energy storage. The building blocks, topology and control systems will depend on local conditions and regulations.

The MultiGrid hardware, together with a wide range of software tools, seamlessly fits in all common topologies, shown in the pictures below. More detail can be found in our Energy Storage brochure.

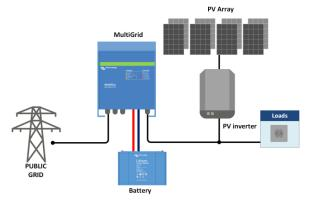


# Grid in-line topology with MPPT solar charge controller

A solar charge controller supplies PV power to the battery.

The stored energy is used by the MultiGrid to supply AC power to the load and, if required, to feed excess solar power back into the grid.

In case of a utility power outage, the MultiGrid will disconnect the grid and continue to supply the load.

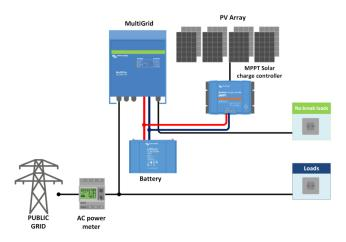


# Grid in-line topology with PV inverter

PV power is converted to AC.

The MultiGrid will use excess PV power to charge the batteries or to feed power back into the grid, and will discharge the battery or use power from the grid to supplement a shortage of PV power.

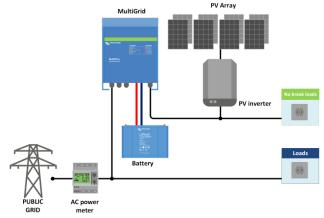
In case of a power outage, the MultiGrid will disconnect the grid and continue to supply the



# Grid parallel topology with MPPT solar charge controller

Certain critical loads only are protected against a power outage.

The MultiGrid will use data from the power meter to optimise self-consumption and, if required, to prevent back feed of excess solar power into the grid.

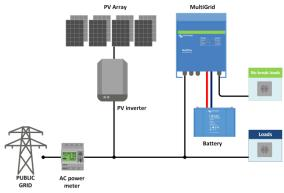


## Grid parallel topology with PV inverter

Certain critical loads only are protected against a power outage.

The MultiGrid will use data from the power meter to optimise self-consumption and, if required, to prevent back feed of excess solar power into the grid.





**Grid parallel topology with PV inverter** Similar to Hub 4-2 but in this topology the PV inverter will shut down in case of

a power outage.

Certain critical loads only are protected against a power outage.

The MultiGrid will use data from the power meter to optimise selfconsumption and, if required, to prevent back feed of excess solar power into
the grid.



# Color Control Panel (CCGX)

Provides intuitive system control and monitoring
Besides system monitoring and control the CCGX enables access to our free
remote monitoring website: the VRM Online Portal



**VRM app**Monitor and manage your Victron Energy system from your smart phone and tablet. Available for both iOS and Android.

| MultiGrid 24 Volt 48 Volt  | 24/3000/70<br>48/3000/35   |
|--|--|
| PowerControl & PowerAssist   | 48/3000/33<br>Yes  |
| Transfer switch  | 50 A   |
| INV  | /ERTER   |
| Input voltage range  | 19 – 33 V 38 – 66 V  |
| Output   | Output voltage: 230 VAC $\pm$ 2%<br>Frequency: 50 Hz $\pm$ 0,1% (1)              |
| Cont. output power at 25°C (3)   | 3000 VA  |
| Cont. output power at 25°C   | 2400 W   |
| Cont. output power at 40°C   | 2200 W   |
| Cont. output power at 65°C   | 1700 W   |
| Peak power (W)   | 6000 W   |
| Maximum efficiency   | 94 / 95 %  |
| Zero load power  | 20 / 25 W  |
| Zero load power in AES mode  | 15 / 20 W  |
| Zero load power in Search mode   | 10 / 12 W  |
| СН   | ARGER  |
| AC Input   | Input voltage range: 187-265 VAC   |
|  | Input frequency: 45 – 65 Hz  |
| Charge voltage 'absorption'  | 28,8 / 57,6 V  |
| Charge voltage 'float'   | 27,6 / 55,2 V  |
| Storage mode   | 26,4 / 52,8 V  |
| Charge current house battery (4)   | 70 / 35 A  |
| Battery temperature sensor   | yes<br>NERAL   |
| Auxiliary output (5)   | Yes (16 A)   |
| Programmable relay (6)   | Yes  |
| Protection (2)   | a - g  |
| VE.Bus communication port  | For parallel and three phase operation, remote monitoring and system integration |
| General purpose com. port  | Yes  |
| Remote on-off  | Yes  |
| Operating temperature range  | -40 to +65°C (fan assisted cooling)  |
| Humidity (non-condensing)  | max 95%  |
| ENC  | LOSURE   |
| Material & Colour  | Aluminium, blue RAL 5012   |
| Protection category  | IP 21  |
| Battery-connection   | Four M8 bolts  |
| 230 V AC-connection  | (2 plus and 2 minus connections) Screw terminals 13 mm2 (6 AWG)                  |
| Weight   | 18 kg  |
| Dimensions (hxwxd)   | 362 x 258 x 218 mm   |
|  | NDARDS   |
| Safety   | EN-IEC 60335-1, EN-IEC 60335-2-29,   |
| Salety   | EN-IEC 62109-1, EN-IEC 62109-2   |
|  | EN 55014-1, EN 55014-2   |
| Emission, Immunity   | EN-IEC 61000-3-2, EN-IEC 61000-3-3   |
| Uninterruntible nower supply   | IEC 61000-6-1, IEC 61000-6-2, IEC 61000-6  |
| Uninterruptible power supply Anti-islanding  | IEC 62040-1, AS 620401.1<br>VDE-AR-N 4105, AS/NZS 4777.2                         |
| 1) Can be adjusted to 60 HZ; 120 V 60 Hz on reques 2) Protection key: a) output short circuit b) overload c) battery voltage too high d) battery voltage too low |  |



## VRM Portal

Our free remote monitoring website (VRM) can display all your systems data in a comprehensive graphical format. System settings can be changed remotely via the portal. Alarms can be received by e-mail.

